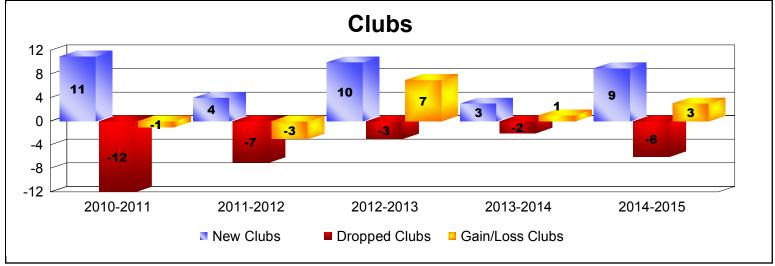
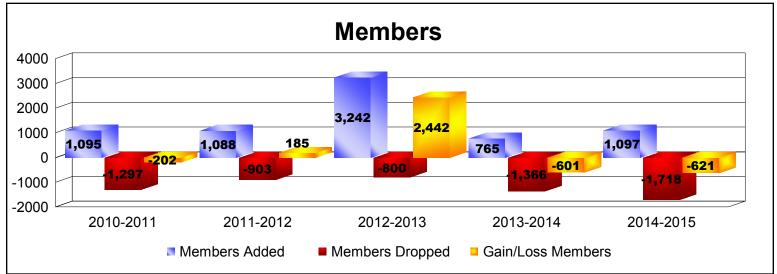
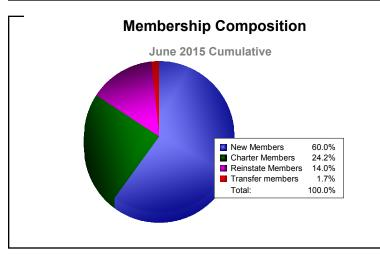
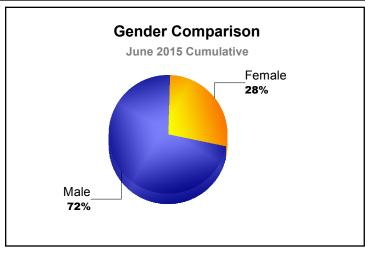
District 324B1 As of June 2015 Cumulative

Year	New Clubs	Dropped Clubs	Gain/ Loss Clubs	New Members	Charter Members	Reinstate Members	Transfer Members	Total Member Added	Total Members Dropped	Gain/ Loss Members
2010-2011	11	-12	-1	682	272	132	9	1095	-1297	-202
2011-2012	4	-7	-3	706	124	243	15	1088	-903	185
2012-2013	10	-3	7	2594	399	234	15	3242	-800	2442
2013-2014	3	-2	1	481	218	49	17	765	-1366	-601
2014-2015	9	-6	3	658	266	154	19	1097	-1718	-621
Average	7	-6	1	1024	256	162	15	1457	-1217	241









MBR0065 Page 1 of 1 7/23/2015 9:09:51AM